Down-Thrust Clamps • swivelling, size 25 EH 23310.



Product Description

Universal mechanical clamping element for fast and comfortable changing and clamping of workpieces by means of manually swivelling clamping claw.

The clamps have the following advantages:

· Case-hardened steel, case-hardened,

· Zinc die-cast, plastic coated, orange similar

Zinc die-cast, plastic coated, black, similar

blackened and ground

to RAL 2004, matt structure

- Rapid manual clamping by means of clamping screw, adjustable clamping lever or adjustable eccentric quick clamp.
- Easy and quick changing of the workpiece by swinging away the clamping claw to the left or right. The positioning ring 23310.0345 allows infinitely variable adjustment (only with variants art no. 23310.0027 - .0029).
- The use of positioning ring 23310.0345 allows a repeatable precise clamping. Here h₁ min. increases by at least 6 mm (stroke minus 6 mm).
- · Compact design, thus little space taken-up for clamping.
- Easy adjustment even to large clamping heights due to the height adjusting cylinders.

As the force applied by the operator is not known for the versions with levers, the clamping force is given in the tables as a guide value. The average value was determined by tests.

Material Clamp

Tension lever

to RAL 9005

Assembly

Down-thrust clamps can be attached in two ways:

- 1. in a T-slot, using a nut for T-slots DIN 508 (EH 23010.)
- 2. with the set screw directly in the mounting plate of, for example, a fixture

The cylinder must make contact over the whole surface.

More information

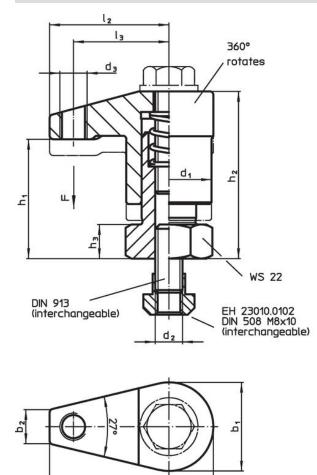
References

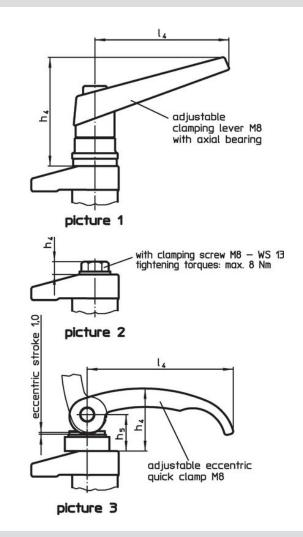
The clamping height can be increased with EH 23310. height adjusting cylinders and EH 1007. washers, and equally lowered by using clamping elements e.g. EH 22730.

Further products

- · Positioning Rings, for down-thrust clamp
- · Height Adjusting Cylinders
- · Spacers

Drawing





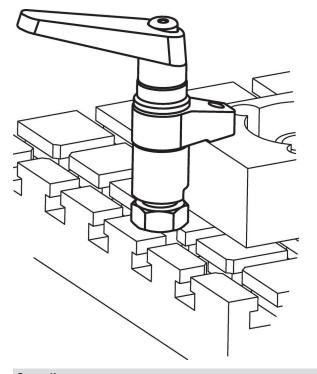
Order information

1

Dimensions													Stroke Clampin Tightening			I	Art. No.	
d ₁	b ₁	b ₂	d ₂	d ₃ h ₁		h ₂	h ₃	h ₄	h₅	l ₁ l ₂			I ₄		force	e torque max.		
[mm]														[mm]	[kN]	[Nm]	[g]	
with adjustable clamping lever with axial bearing – picture 1																		
25	26	10	M8	M8	30 – 35	44 – 49	10	60.0	-	48	35	28	74	5	3 ¹⁾	-	377	23310.0024
25	26	10	M8	M8	35 – 45	54 – 64	10	60.0	-	48	35	28	74	10	3 ¹⁾	-	259	23310.0028
with clamping screw – picture 2																		
25	26	10	M8	M8	30 – 35	44 – 49	10	6.9	-	48	35	28	-	5	5	8	212	23310.0025
25	26	10	M8	M8	35 – 45	54 – 64	10	6.9	-	48	35	28	-	10	5	8	419	23310.0027
with e	with eccentric quick clamp, adjustable – picture 3																	
25	26	10	M8	M8	30 – 35	44 – 49	10	35.0	20.5	48	35	28	82	5	2 ¹⁾	-	203	23310.0026
25	26	10	M8	M8	35 – 45	54 – 64	10	35.0	20.5	48	35	28	82	10	2 ¹⁾	-	261	23310.0029

¹⁾ Average value established in trials.

Application example



Compliance

RoHS compliant

Contains lead - compliant according to exceptions 6a / 6b / 6c.

Contains SVHC substances >0,1% w/w Contains lead - SVHC list [REACH] as of 23.01.2024.

Contains Proposition 65 substances



Lead can cause cancer and reproductive harm from exposure https://www.P65Warnings.ca.gov/

Free from Conflict Minerals

This product does not contain any substances designated as "conflict minerals" such as tantalum, tin, gold or tungsten from the Democratic Republic of Congo or adjacent countries.